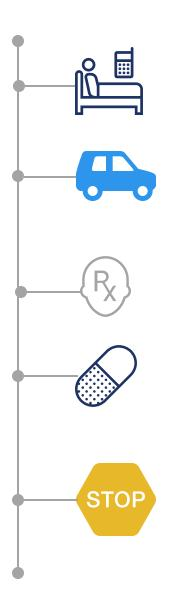
Northwest Gastroenterology Clinic Flexible Sigmoidoscopy Preparation Instructions

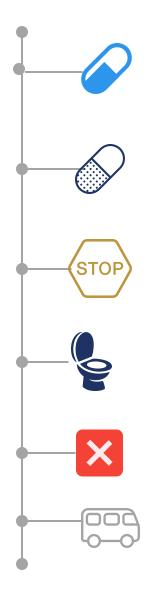


One Week Before Your Procedure

- Notify our office if you have had any major changes to your health since you scheduled your procedure.
- Arrange for a ride home from a licensed adult. By law, if you receive sedation, you may not drive for the rest of the day after your procedure. You may walk or ride public transportation with an adult escort.
- You are allowed to drive yourself if you do not receive sedation.
- Purchase two Fleet saline enemas from your pharmacy. You do not need a prescription.
- If you take blood-thinner or anti-platelet medications, (ie. Plavix, Coumadin, Pradaxa) or any diabetic
 or weight loss medications (ie. Ozempic, Trulicity) please call our office if you have not received
 special instructions.
- Continue taking all other medications, unless instructed by your physician or our nursing staff.
- Stop taking: Iron pills or vitamins with iron (this is to decrease constipation)
- Stop taking: Fish oil
- Stop Eating: Whole seeds, nuts, tomatoes, berries, and any bread with seeds or nuts. You may continue to have creamy nut butters and tomato sauces.

Northwest Gastroenterology Clinic

Flexible Sigmoidoscopy Preparation Instructions



1 Day Before Your Procedure

- If you take medications for diabetes, take 1/2 the dose of your diabetic medication(s) the day before your procedure.
- · You will not take a dose the day of your procedure.

Day of Your Procedure

- Take blood pressure, anxiety, heart, or seizure medications the morning of your procedure. Be sure you take these at least two hours before your arrival time.
- Hold all other medications.
- If you are planning on receiving sedation, do not have anything to eat eight(8) hours prior to your procedure. Stop all liquids 2 hours prior to your arrival time.
- One hour before your arrival, administer the Fleet enemas. Allow the first one to take effect prior to administering the second.
- DO NOT HAVE <u>ANYTHING</u> TO EAT OR DRINK TWO HOURS PRIOR TO ARRIVING. NO CHEWING GUM.
- Wear comfortable clothes, leave your valuables at home, and arrive on time at the designated location with any paperwork completed that we may have asked you to bring.
- · Don't forget your photo ID and insurance card.

Northwest Gastroenterology Clinic How will I know if I am ready for my procedure?

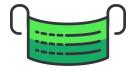
You will be ready for your procedure when:



You have read through and followed all of the instructions.

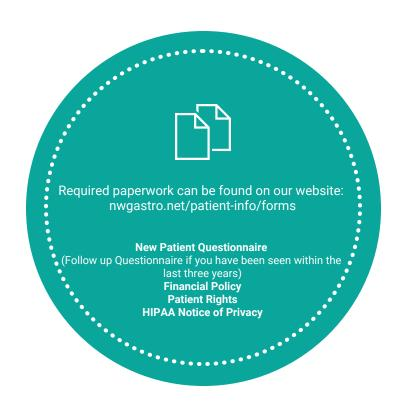


You have arranged for your ride home, have all of your required paperwork, and have your photo id and insurance card.



COVID-19 Requirements:

- Face masks are optional. If you would prefer that staff on your care team wear a mask, please let us know when you check in for your appointment.
- If you have tested positive for COVID-19 in the 14 days before your procedure or are experiencing COVID-like symptoms, please call our office.



Northwest Gastroenterology Clinic What can I expect after my procedure?

After your procedure:







- The doctor will come and speak with you. Again, due to the medications, you may not remember the conversation with your doctor. We will provide you with **written discharge instructions** that will include the information the doctor reviews with you, along with photos from your exam and directions for contacting the office with any questions or concerns.
- If you have any polyps removed or biopsies taken, your results will be expected to be reviewed within 7-10 days of your procedure.
- If you are signed up for MyHealth you may have access to your results before your provider has an opportunity to review them. Our office will contact you if there are any concerns with your results. If your results are normal and you are not on Myhealth, you will receive your results by mail.

Recovery After Receiving Sedation

For the remainder of the day after your procedure, you will follow these instructions:

- Rest for the remainder of the day. You can resume normal activity the next day.
- · Resume a normal diet.
- Continue present medications- unless instructed otherwise by your doctor.
- Avoid driving, and operating any machinery and power tools.
- Avoid alcoholic beverages (including beer)
- Avoid making any important decisions or signing any legal documents
- Avoid any activity requiring alertness, good judgment, or good reflexes

Call our office, 503-229-7137, if you experience any new pain, nausea, bleeding, fever, or if you have any questions after your procedure.

Paying for your procedure



We understand it is important to know how much you will be responsible for paying for your medical care. Because each patient situation is unique, the cost of care is not always the same. The amount you will be responsible for is generally determined by your insurance (if you are using it).

You can use this guide to assist you with determining what kind of procedure you will be having, so that you can inform your insurance company to help you determine your benefits and estimated responsibility.

Colonoscopy Types

Screening Colonoscopy
A test if you are average-risk for colon cancer.

- Done every 10 years for anyone age 45* to look for (and remove, if needed) colon polyps.
- Typically, screening colonoscopies are covered 100% by insurance companies.
- * The US Preventative Services Task Force recommend screenings beginning at age 45. **Contact your insurance** to find out if your plan follows these guidelines.

Surveillance Colonoscopy

A test if you have no symptoms but are higher-risk for colon cancer such as personal history of polyps.

- Generally done more frequently than every 10 years based on the risk for colon cancer determined by the physician.
- Many commercial health insurance plans consider these diagnostic procedures and they may not be fully covered.

Diagnostic Colonoscopy

A test if you **have symptoms**, a chronic disease (IBD), or an abnormality your doctor wants to investigate.

- Not fully covered (meaning you may have to pay some of the costs).
- Often the doctor will take biopsies of the colon and/or remove polyps to help diagnose the problem.

Upper Endoscopy (EGD) is a diagnostic procedure, it is not fully covered by insurance, you may have to pay some of the costs

You may get up to 4 bills for your procedure.



One from the doctor who did your procedure



One from the place where you had your procedure.



One from the anesthesia provider (if you had sedation)



One from the pathology lab, if a biopsy or polyp is removed.



Call our billing department if you have questions about paying for your procedure 503-229-7461.